


President Senate House Governor Ballot Measures Exit Polls Results by State ▼

LIVE Exit Polls

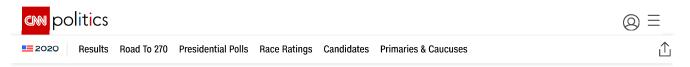
Exit polls are surveys of a random sample of voters taken as they leave their polling place on election day. Absentee and early voters are represented by either telephone polls or in-person exit polls at early voting locations. Pollsters use the results to assess the makeup and opinions of the electorate. Read how exit polls work during a pandemic.





	18-29 16%	30-44 25%	45-64 34%	65 or older 25%
kenlooper	69%	56%	52 %	60%
dner	31%	41%	47%	40%

Age 1,706 total responde	nts						
	18-24 9%	25-29 7%	30-39 17%	40-49 16%	50-64 26%	65 or older 25%	
Hickenlooper	n/a	n/a	54%	55%	52%	60%	
Gardner	n/a	n/a	44%	41%	48%	40%	



Family's financial situation today:

1,706 total respondents

	Better than four years ago 37%	Worse than four years ago 17%	About the same 45%
Hickenlooper	25%	84%	75%
Gardner	74 %	12%	24%
odated 10:47 AM ET, T	Tue Nov 3, 2020		

Condition of the nation's economy:

1,706 total respondents

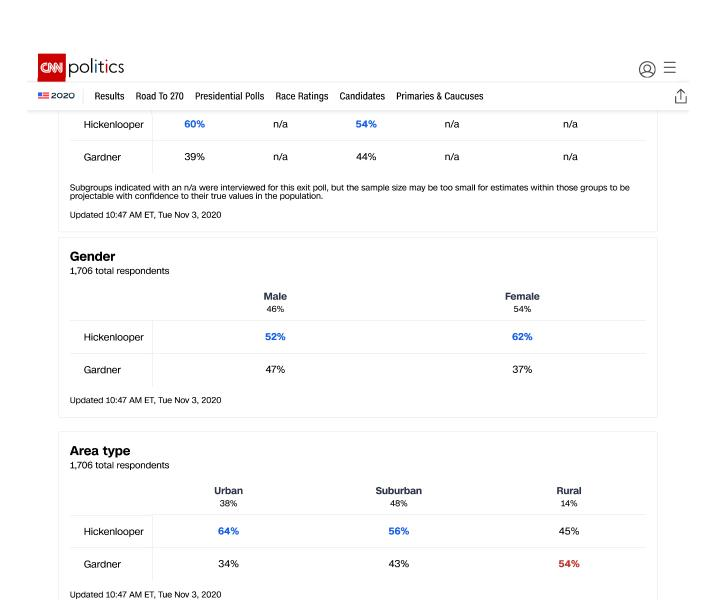
	Excellent	Good	Not so good	Poor
	10%	30%	33%	27%
lickenlooper	3%	25%	73%	92%
nokernooper		2070		
Gardner	97%	73%	25%	7%

Updated 10:47 AM ET, Tue Nov 3, 2020

Party ID 1,706 total respondents Republican Independent **Democrat** 23% 47% 30% Hickenlooper 98% 8% **56**% 42% Gardner 2% 91% Updated 10:47 AM ET, Tue Nov 3, 2020

6 total respondents			
	Liberal	Moderate	Conservative
	30%	39%	30%
Hickenlooper	95%	65%	9%
Gardner	5%	33%	90%

Race



ndition of the ion's economy: Stotal respondents		
70 total reopolitions	Excellent/Good	Not good/Poor
	39%	60%
Hickenlooper	20%	82%
Gardner	79%	17%

bortion shou 706 total responde					
	Legal in all cases 29%	Legal in most cases 36%	Illegal in most cases 22%	Illegal in all cases 8%	
Hickenlooper	89%	66%	18%	24%	



How confident that votes will be counted accurately? 1,706 total respondents Somewhat confident Not at all confident Very confident Not very confident 51% 34% 8% 5% 77% 42% 24% n/a Hickenlooper Gardner 22% 56% 76% n/a Subgroups indicated with an n/a were interviewed for this exit poll, but the sample size may be too small for estimates within those groups to be projectable with confidence to their true values in the population. Updated 10:47 AM ET, Tue Nov 3, 2020

Confident 85%	Not confident 14%
63%	20%
36%	79%
	85% 63%

'06 total respondents		
	LEGAL 66%	ILLEGAL 30%
Hickenlooper	76%	19%
Gardner	22%	80%

rents 16 total responde	ents			
	Men with children	Women with children 13%	Men no children 31%	Women no children 41%
Hickenlooper	48%	59%	52 %	65%
Gardner	49%	39%	47%	34%



	White men 35%	White women 44%	Black men 1%	Black women 2%	Latino men 6%
Hickenlooper	53%	65%	n/a	n/a	50%
Gardner	46%	34%	n/a	n/a	49%

Subgroups indicated with an n/a were interviewed for this exit poll, but the sample size may be too small for estimates within those groups to be projectable with confidence to their true values in the population.

Updated 10:47 AM ET, Tue Nov 3, 2020 $\,$

45 or older 59%
55%
44%

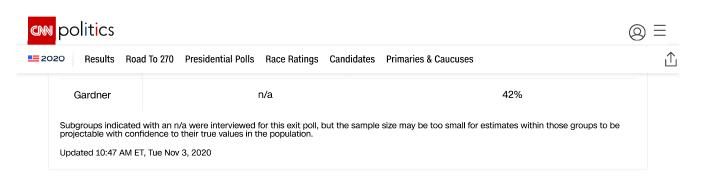
Education 1,706 total respondents		
	College graduate 44%	No college degree 56%
Hickenlooper	65%	51%
Gardner	33%	48%
Updated 10:47 AM ET, Tue	Nov 3, 2020	

	White voters, college	White voters, no	Voters of color, college	Voters of color, no
	degree	degree	degree	degree
	38%	41%	6%	15%
Hickenlooper	68%	52 %	64%	50%
Gardner	31%	47%	35%	47%

Is this the first year you voted?

1,706 total respondents




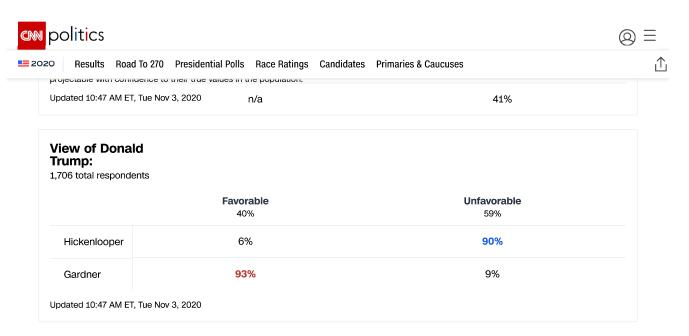




Have any children under 18? 1,706 total respondents		
	YES 27%	NO 73%
Hickenlooper	53%	59%
Gardner	44%	40%
Updated 10:47 AM ET, Tue Nov 3,	2020	

6 total respondents		
	White voters	Voters of color
	79%	21%
ckenlooper	60%	54%
ardner	39%	43%





ducation by 0 mong White 706 total responde	Voters				
	White college graduate women 20%	White women no degree 24%	White college graduate men 18%	White men no degree 17%	Voters of color 21%
Hickenlooper	69%	62%	67%	37%	54%
Gardner	30%	37%	31%	62 %	44%

·				
	Strongly approve 29%	Somewhat approve 15%	Somewhat disapprove 5%	Strongly disapprove 51%
Hickenlooper	3%	15%	n/a	97%
Sardner	97%	81%	n/a	2%

Opinion of Trump a president 1,706 total respondents	S		
	Approve 44%	Disapprove 56%	
Hickenlooper	7%	95%	

o total respense	spondents				
	Never attended college	Some college	Associate's degree	Bachelor's degree	Advanced degree
	14%	24%	18%	25%	19%
Hickenlooper	45%	57%	48%	59%	73%
Gardner	55%	43%	49%	39%	26%

ost importa your vote? 06 total responde					
	Racial inequality 16%	Coronavirus 20%	The economy 30%	Crime and safety 8%	Health care policy
Hickenlooper	90%	88%	13%	17%	84%
Gardner	9%	11%	85%	82%	15%

ost? 06 total respond	onte			
oo totai respond	Can unite the country	Is a strong leader 23%	Cares about people like me	Has good judgmen
Hickenlooper	79%	18%	56%	70%
Gardner	20%	82%	42%	28%

S. efforts to Intain corona e going: D6 total responder				
	Very well 12%	Somewhat well 26%	Somewhat badly 17%	Very badly 42%
Hickenlooper	5%	16%	70%	94%
Gardner	94%	83%	28%	5%



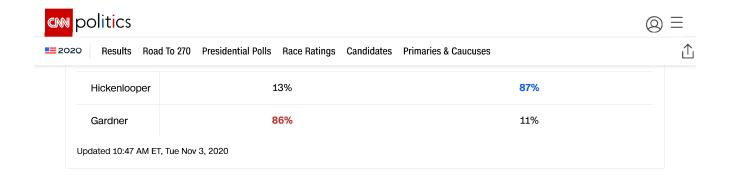
	The most important problem 8%	An important problem 66%	A minor problem 17%	Not a problem at all 7%
Hickenlooper	86%	69%	16%	9%
Gardner	14%	30%	82%	90%

	Biden and Trump 3%	Only Biden 51%	Only Trump 37%	Neither of them 7%
lickenlooper	n/a	96%	3%	45%
Gardner	n/a	3%	96%	47%

	An important problem	Not an important problem	
	75%	24%	
lickenlooper	71%	14%	
ardner	28%	85%	

U.S. efforts to contain the coronavirus are





Notes

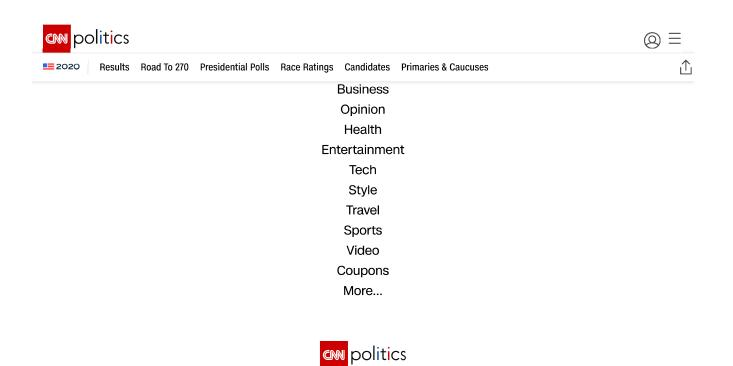
- All times ET.
- Not all candidates are listed.
- CNN will broadcast a projected winner only after an extensive review of data from a number of sources.
- "Flipped seat" denotes a race where the 2020 projected winner is from a different party than the previous winner or incumbent.
- Both Maine and Nebraska allow electoral votes to be split. In Maine, two of four electoral votes go to the statewide winner and one
 electoral vote goes to the winner in each of the two congressional districts. In Nebraska, two of five electoral votes go to the winner
 of the statewide vote. One electoral vote goes to the winner in each of Nebraska's three congressional districts.

Paid Partner Content

LendingTree **CompareCards Military Savings** > (https://www.lendingtree.com (https://www.comparecards.com (https://www.lendingtree.com/info. /?splitterid=content-mortgage&loan-/guide/pay-0-interest-2022loan-little-used-option type=refinance&esourceid=6348766&hp?esourceid=6422486& /?esourceid=6351006& cproduct=refi&csource=cnn& cproduct=valoan&csource=cnn& utm_source=cnn& cchannel=content&mtaid=F1495& utm_medium=native&mtaid=8631C& cchannel=content&mtaid=B9CA0& rcode=10005& grp=pay-0-2022-hp&pla=cnn.com& rcode=10005& ctype=electioncenterleft& bdst=flat&acqs=prospecting& ctype=electioncenterright& cmethod=refiform& utm_campaign=comparecards& cmethod=vaoption& ccampaign=lendingtree& tar=electioncentermid&pos=header&ccampaign=military_savings& ccreative=noheadline_colorfultrees&utm_content=noheadline& ccreative=noheadline_bwflagpatch placement_name=electioncenterleft&dt=flagcoins&ad_group_name=pay- placement_name=electioncenterric ad_position=header& 0-2022-hp&ad_position=header& ad_position=header& ad_headline=noheadline& campaign_name=comparecards& ad_headline=noheadline& placement_name=electioncentermid&d_image_name=bwflagpatch) ad_image_name=colorfultrees) ad_headline=noheadline& d_image_name=flagcoins)

Search CNN...









Terms of Use Privacy Policy Do Not Sell My Personal Information AdChoices About us CNN Studio Tours CNN Store Newsletters Transcripts License Footage CNN Newsource

© 2020 Cable News Network. A Warner Media Company. All Rights Reserved. CNN Sans $^{\text{TM}}$ & © 2016 Cable News Network.

