

 Lieberman 	11%	20%	11%	10%	8%	5%
 Warnock 	38%	40%	38%	38%	38%	36%
 Collins 	19%	17%	15%	16%	20%	28%
Loeffler	25%	17%	28%	32%	31%	30%
pdated 6:57 PM ET,	Tue Nov 3, 2020					

	Better than four years ago	Worse than four years ago	About the same
	44%	17%	38%
 Lieberman 	4%	15%	11%
 Warnock 	14%	64%	58%
Collins	32%	8%	8%
• Loeffler	46%	5%	17%
Updated 6:57 PM ET,	Tue Nov 3, 2020		

Condition of the nation's economy:

4,020 total respondents

	Excellent 13%	Good 38%	Not so good 31%	Poor 17%
 Lieberman 	4%	5%	12%	20%
• Warnock	5%	19%	58%	63%
Collins	38%	32%	8%	2%
• Loeffler	52%	43%	17%	8%

Updated 6:57 PM ET, Tue Nov 3, 2020

Party ID 4,020 total responde	ents			
	Democrat 35%	Republican 37%	Independent 28%	
 Lieberman 	16%	1%	12%	

oolitics					
D Results Road	To 270 Presidential Poll	s Race Ratings	Candidates Primaries	3 & Caucuses	
	1%		39%		17%
Updated 6:57 PM ET, T	ue Nov 3, 2020 2%		55%		26%
Ideology 4,020 total responde	nts				
	Liberal 22%		Moderate 39%		Conservative 39%
• Lieberman	17%		12%		3%
• Warnock	63%		49%		11%
Collins	5%		14%		33%
• Loeffler	7%		19%		51%
Updated 6:57 PM ET, T	ue Nov 3, 2020				
Race					
4,020 total responde	White	Black	Latino	Asian	Something else
	60%	30%	6%	1%	2%
 Lieberman 	6%	13%	24%	n/a	6%
• Warnock	23%	70%	31%	n/a	40%
Collins	27%	5%	14%	n/a	14%

Subgroups indicated with an n/a were interviewed for this exit poll, but the sample size may be too small for estimates within those groups to be projectable with confidence to their true values in the population.

Updated 6:57 PM ET, Tue Nov 3, 2020

Gen	der
-----	-----

4,020 total respond	dents		
	Male 45%	Female 55%	
 Lieberman 	9%	9%	
• Warnock	33%	42%	
Collins	23%	17%	
 Loeffler 	31%	27%	

2020 Results Road To 2	70 Presidential Polls Race Ratings Can	didates Primaries & Caucuses		
4,020 total respondents				
	Urban 23%	Suburban 62%	Rural 15%	
 Lieberman 	13%	9%	7%	
• Warnock	49%	38%	19%	
Collins	13%	20%	28%	
• Loeffler	18%	29%	43%	
Updated 6:57 PM ET, Tue	Nov 3, 2020			
Condition of the nation's econom 4,020 total respondents	ıy:			
	Excellent/Good		Not good/Poor	
4,020 total respondents			Not good/Poor	

 Lieberman 	4%	15%
• Warnock	15%	60%
• Collins	33%	6%
• Loeffler	45%	14%

Updated 6:57 PM ET, Tue Nov 3, 2020

Abortion should be:

4,020 total respondents

	Legal in all cases 22%	Legal in most cases 31%	Illegal in most cases 27%	Illegal in all cases 15%
• Lieberman	13%	12%	3%	2%
• Warnock	66%	52%	17%	15%
Collins	5%	11%	33%	27%
• Loeffler	7%	19%	43%	51%
Updated 6:57 PM ET,	Tue Nov 3, 2020			

U.S. military veteran? 4,020 total respondents			
	YES	NO	

4 of 17

11/3/2020, 7:41 PM

			e
20 Results Road To 2	ŭ		
	31%	38%	
	20%	20%	
	37%	29%	
Updated 6:57 PM ET, Tue	Nov 3, 2020		
Income			
4,020 total respondents	Less than \$50,000	\$50,000 or more	
	34%	66%	
 Lieberman 	13%	7%	
• Warnock	40%	41%	
Collins	16%	21%	
• Loeffler	25%	28%	
Updated 6:57 PM ET, Tue	Nov 3, 2020		
Updated 6:57 PM E1, Tue	Nov 3, 2020		
Income 4,020 total respondents			
Income		\$100,000 or more 30%	
Income	Less than \$100,000		
Income 4,020 total respondents	5 Less than \$100,000 70%	30%	
Income 4,020 total respondents • Lieberman	5 Less than \$100,000 70% 10%	30% 6%	
Income 4,020 total respondents • Lieberman • Warnock	3 Less than \$100,000 70% 10% 38%	30% 6% 45%	
Income 4,020 total respondents • Lieberman • Warnock • Collins	Less than \$100,000 70% 10% 38% 18% 28%	30% 6% 45% 22%	
Income 4,020 total respondents • Lieberman • Warnock • Collins • Loeffler	Less than \$100,000 70% 10% 38% 18% 28%	30% 6% 45% 22%	
Income 4,020 total respondents • Lieberman • Warnock • Collins • Loeffler Updated 6:57 PM ET, Tue	Less than \$100,000 70% 10% 38% 18% 28% Nov 3, 2020	30% 6% 45% 22%	
Income 4,020 total respondents • Lieberman • Warnock • Collins • Loeffler	s Less than \$100,000 70% 10% 38% 18% 28% Nov 3, 2020	30% 6% 45% 22%	
Income 4,020 total respondents • Lieberman • Warnock • Collins • Loeffler Updated 6:57 PM ET, Tue White born-agai evangelical Christian?	s Less than \$100,000 70% 10% 38% 28% Nov 3, 2020 n or s Yes	30% 6% 22% 24%	
Income 4,020 total respondents • Lieberman • Warnock • Collins • Loeffler Updated 6:57 PM ET, Tue White born-agai evangelical Christian? 4,020 total respondents	s Less than \$100,000 70% 10% 38% 28% Nov 3, 2020 n or s Yes 33%	30% 6% 22% 24% No 67%	
Income 4,020 total respondents • Lieberman • Warnock • Collins • Loeffler Updated 6:57 PM ET, Tue White born-agai evangelical Christian?	s Less than \$100,000 70% 10% 38% 28% Nov 3, 2020 n or s Yes	30% 6% 22% 24%	

P Results Road	To 270 Presidential Polls	Race Ratings Candidates Prima	ries & Caucuses	
· · · ·		50%	1	.7%
votes will be counted accu 4,020 total responde	-	Somewhat confident	Not very confident	Not at all confident
• Lieberman	10%	9%	11%	n/a
	26%	40%	58%	n/a
 Warnock 				
WarnockCollins	22%	18%	13%	n/a

Subgroups indicated with an n/a were interviewed for this exit poll, but the sample size may be too small for estimates within those groups to be projectable with confidence to their true values in the population.

Updated 6:57 PM ET, Tue Nov 3, 2020

How confident that votes will be counted accurately?

4,020 total respondents

	Confident 84%	Not confident 15%
 Lieberman 	9%	11%
 Warnock 	34%	55%
Collins	20%	17%
• Loeffler	33%	13%
Updated 6:57 PM ET	Tue Nov 3, 2020	

Abortion should be:

4,020 total respond	lents		
	LEGAL 53%	ILLEGAL 43%	
 Lieberman 	13%	3%	
 Warnock 	58%	16%	
Collins	9%	31%	
• Loeffler	14%	46%	

	d To 270 Presid	dential Polls Race R	atings Candida	tes Primaries & Ca	aucuses		
4,020 total respond	dents						
		h children 5%	Women with 20%		Men no childre 29%	n Wom	en no children 36%
 Lieberman 	7	7%	12%		11%		7%
• Warnock	3	6%	33%	•	33%		42 %
Collins	1	7%	16%		24%		19%
 Loeffler 	3	5%	33%	•	28%		29%
Updated 6:57 PM ET	, Tue Nov 3, 2020	0					
Sex by race	dents						
	White men 28%	White women 32%	Black men 12%	Black women	Latino men 3%	Latino women	All other races
 Lieberman 	5%	6%	13%	13%	29%	21%	
• Warnock	20%	25%	67%	72%	23%	37%	
Collins	29%	25%	8%	3%	13%	14%	
• Loeffler	41%	41%	6%	4%	26%	17%	
Updated 6:57 PM ET	, Tue Nov 3, 2020	0					
Income							
4,020 total respond		s than \$50,000 34%		\$50,000 to \$9 35%	9,999		0 or more 0%
 Lieberman 		13%		7%			5%
• Warnock		40%		37%		4	5%
• Collins		16%		20%		2	2%
• Loeffler		25%		31%		2	4%
Updated 6:57 PM ET	, Tue Nov 3, 2020)					
Age							

on politics			$\otimes \equiv$
E 2020 Results Road	To 270 Presidential Polls Race Ratings Candidates Prima	ries & Caucuses	Ĺ
	39%	37%	
	16%	22%	
	25%	31%	
Updated 6:57 PM ET, ⁻	lue Nov 3, 2020		

Education

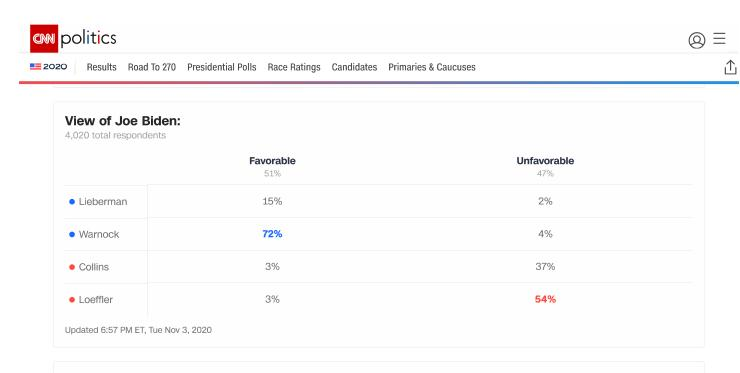
4,020 total respondents

	College graduate	No college degree
 Lieberman 	9%	10%
 Warnock 	45%	33%
Collins	16%	22%
• Loeffler	24%	31%
Jpdated 6:57 PM ET, Tue Nov	3, 2020	

Education by race

	White voters, college degree	White voters, no degree	Voters of color, college degree	Voters of color, no degree
	25%	36%	13%	26%
 Lieberman 	6%	5%	14%	16%
• Warnock	37%	13%	61%	60%
Collins	21%	32%	7%	8%
• Loeffler	32%	47%	9%	9%
Updated 6:57 PM ET,	Tue Nov 3, 2020			

Is this the first year you voted? 4,020 total respondents			
	Yes 12%	No 88%	
• Lieberman	11%	9%	
• Warnock	28%	38%	
Collins	24%	19%	



Prefer U.S. Senate controlled by:

	Democrats 50%	Republicans 47%
• Lieberman	15%	2%
 Warnock 	75%	4%
Collins	1%	37%
• Loeffler	1%	56%
Updated 6:57 PM ET,	Tue Nov 3, 2020	

	YES	NO	
	35%	65%	
Lieberman	9%	9%	
• Warnock	35%	38%	
Collins	16%	21%	
Loeffler	34%	29%	
Loeffler pdated 6:57 PM ET, Tue Nov 3, 2	34%	29%	

20 Results Road To 270	Presidential Polls Race Ratings Candidates Primari	es & Caucuses	
 Lieberman 	6%	15%	
• Warnock	23%	61%	
Collins	27%	8%	
• Loeffler	41%	9%	

Gay, lesbian, bisexual or transgender? 4,020 total respondents		
	YES 7%	NO 93%
• Lieberman	11%	9%
• Warnock	49%	36%
• Collins	21%	20%
• Loeffler	12%	31%
Jpdated 6:57 PM ET, Tue Nov 3, 2	2020	

View of Donald

Trump:

	Favorable 44%	Unfavorable 53%
Lieberman	2%	15%
• Warnock	3%	70%
Collins	38%	3%
Loeffler	56%	4%
pdated 6:57 PM ET, Tue Nov 3	, 2020	

ducation by Gender				
nong White Voters				
White college graduate	White women no	White college	White men no	Voters of
women	degree	graduate men	degree	color

politics (0	
2020 Results Roa	d To 270 Presidential Polls	Race Ratings Candidates	Primaries & Caucuses			
	38%	16%	34%	11%	61%	
	19%	30%	22%	34%	8%	
Updated 6:57 PM FT	T, Tue Nov 3, 2020					

Opinion of Trump as president

4,020 total respondents

	Strongly approve	Somewhat approve	Somewhat disapprove	Strongly disapprove
 Lieberman 	1%	8%	19%	14%
• Warnock	4%	7%	48%	76%
Collins	39%	24%	12%	1%
• Loeffler	55%	59%	13%	1%
Jpdated 6:57 PM ET,	Tue Nov 3, 2020			

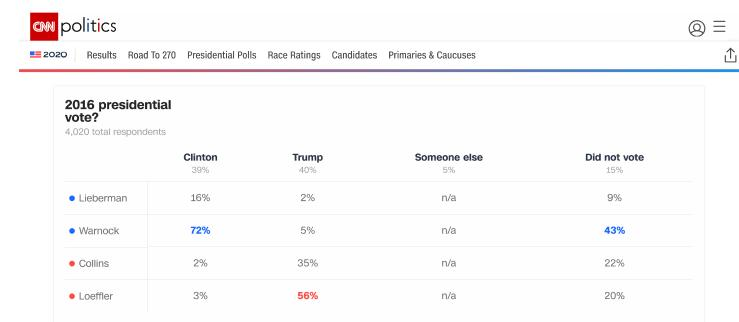
Opinion of Trump as president

4,020 total respondents

	Approve 50%	Disapprove 48%
 Lieberman 	3%	15%
• Warnock	5%	71%
Collins	35%	3%
• Loeffler	56%	3%
Updated 6:57 PM ET,	Tue Nov 3, 2020	

Education

	Never attended college 17%	Some college 27%	Associate's degree	Bachelor's degree	Advanced degree
Lieberman	9%	10%	10%	10%	8%
• Warnock	28%	36%	33%	41%	53%
Collins	25%	22%	19%	15%	17%



Subgroups indicated with an n/a were interviewed for this exit poll, but the sample size may be too small for estimates within those groups to be projectable with confidence to their true values in the population.

Updated 6:57 PM ET, Tue Nov 3, 2020

Income

4,020 total respondents

	Less than \$30,000 15%	\$30,000-\$49,999 20%	\$50,000-\$99,999 35%	\$100,000-\$199,999 23%	\$200,000 or more 8%
 Lieberman 	16%	11%	7%	5%	
• Warnock	41%	39%	37%	44%	
Collins	15%	17%	20%	23%	
• Loeffler	21%	28%	31%	24%	
Updated 6:57 PM ET,	Tue Nov 3, 2020				

Most important issue to your vote?

4,020 total respondents

	Racial inequality	Coronavirus	The economy 36%	Crime and safety	Health care policy
 Lieberman 	13%	16%	5%	6%	9%
• Warnock	70%	68%	10%	18%	68%
• Collins	2%	6%	36%	28%	5%
• Loeffler	6%	4%	46%	45%	14%
Updated 6:57 PM ET,	Tue Nov 3, 2020				

Results Roa	d To 270 Presidential Polls	Race Ratings Candidates	Primaries & Caucuses	
	22%	32%	Cares about people like me 24%	20%
 Lieberman 	8%	6%	11%	11%
• Warnock	61%	16%	40%	53%
• Collins	11%	32%	15%	11%
Loeffler	14%	43%	30%	17%

U.S. efforts to contain coronavirus are going:

4,020 total respondents

	Very well	Somewhat well	Somewhat badly 17%	Very badly 31%
• Lieberman	2%	6%	15%	14%
 Warnock 	3%	12%	55%	74%
Collins	42%	28%	7%	3%
• Loeffler	50%	51%	18%	2%
Updated 6:57 PM ET,	Tue Nov 3, 2020			

Voting in your state

is:

4,020 total respondents

	Very easy 62%	Somewhat easy 22%	Somewhat difficult	Very difficult 4%
• Lieberman	7%	13%	10%	n/a
• Warnock	28%	55%	78%	n/a
• Collins	24%	11%	3%	n/a
• Loeffler	37%	16%	3%	n/a

Subgroups indicated with an n/a were interviewed for this exit poll, but the sample size may be too small for estimates within those groups to be projectable with confidence to their true values in the population.

Updated 6:57 PM ET, Tue Nov 3, 2020

Which is more important to do now?

cm politics			$\otimes \equiv$
■= 2020 Results Road	To 270 Presidential Polls Race Ratings Candidates Primarie	s & Caucuses	仚
 Lieberman 	13%	4%	
• Warnock	62%	13%	
Collins	7%	33%	
• Loeffler	10%	46%	
Updated 6:57 PM ET,	Tue Nov 3, 2020		

Racism in the U.S. is:

4,020 total respondents

	The most important problem $$16\%$$	An important problem	A minor problem	Not a problem at all 8%
• Lieberman	20%	9%	3%	4%
• Warnock	58%	42%	7%	15%
Collins	12%	15%	34%	42%
• Loeffler	5%	29%	55%	39%
Updated 6:57 PM ET,	Tue Nov 3, 2020			

20 total respondents		
	Favorable 54%	Unfavorable 41%
Lieberman	14%	5%
Warnock	58%	9%
Collins	8%	36%
Loeffler	14%	50%

Favorable opini 4,020 total responden					
	Biden and Trump	Only Biden 48%	Only Trump 42%	Neither of them	
 Lieberman 	n/a	15%	1%	14%	
 Warnock 					

🕬 politics				0	\equiv
2020 Results Road To 270 Pre	sidential Polls Race Ratings Ca	ndidates Primaries & Caucu	ses		⚠
Subgroups indicated with an n/a w confidence to their true values in the	n/a ere interviewed for this exit poll, but he population.	1% the sample size may be too sm	39% all for estimates within those group:	24% s to be projectable with	

Racism in the U.S. is:


4,020 total respondents

	An important problem	Not an important problem
	76%	22%
Lieberman	11%	3%
Warnock	45%	10%
Collins	14%	37%
Loeffler	24%	49%

Updated 6:57 PM ET, Tue Nov 3, 2020

U.S. efforts to contain the coronavirus are going: 4,020 total respondents		
	Well 50%	Badly 47%
Lieberman	5%	15%
• Warnock	9%	67%
• Collins	34%	5%
Loeffler	51%	7%
lpdated 6:57 PM ET, Tue Nov 3, 2	2020	

Voting in your state is: 4,020 total respondents			
	Easy 84%	Difficult 14%	
Lieberman	8%	12%	
• Warnock	35%	73%	ſ
Collins	20%	4%	



Notes

- All times ET.
- Not all candidates are listed.
- CNN will broadcast a projected winner only after an extensive review of data from a number of sources.
- "Flipped seat" denotes a race where the 2020 projected winner is from a different party than the previous winner or incumbent.
- Both Maine and Nebraska allow electoral votes to be split. In Maine, two of four electoral votes go to the statewide winner and one electoral vote goes to the winner in each of the two congressional districts. In Nebraska, two of five electoral votes go to the winner of the statewide vote. One electoral vote goes to the winner in each of Nebraska's three congressional districts.

