

President Senate House Governor Ballot Measures Exit Polls Results by State ▼

Exit Polls

Exit polls are surveys of a random sample of voters taken as they leave their polling place on election day. Absentee and early voters are represented by either telephone polls or in-person exit polls at early voting locations. Pollsters use the results to assess the makeup and opinions of the electorate. Read how exit polls work during a pandemic.

SENATE SPECIAL

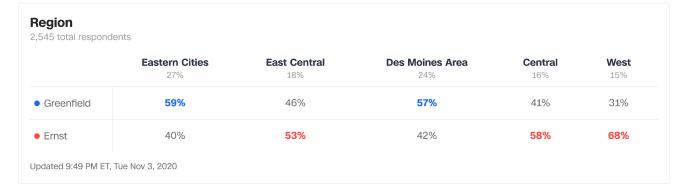
HOUSE

GOVERNOR




SENATE

PRESIDENT



545 total responden	ts			
	18-29	30-44	45-64	65 or older
	16%	22%	35%	27%
Greenfield	57%	56%	43%	47%
GI COIIII GI G				
Ernst	41%	41%	57%	52 %

Age 2,545 total responde	ents						
	18-24 11%	25-29 6%	30-39 14%	40-49 15%	50-64 28%	65 or older 27%	
Greenfield	61%	50%	52%	55%	42%	47%	
• Ernst	37%	49%	44%	45%	58%	52%	

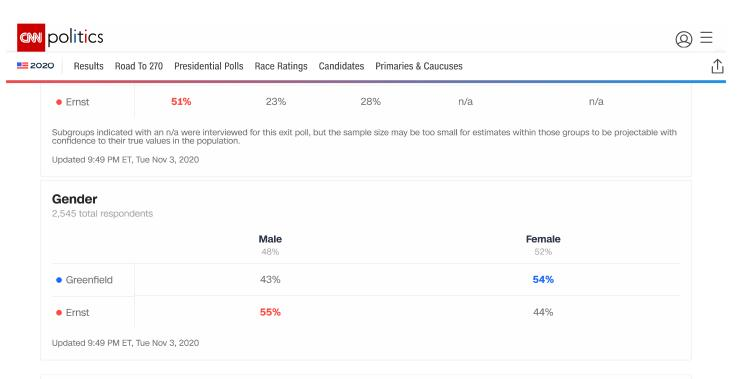


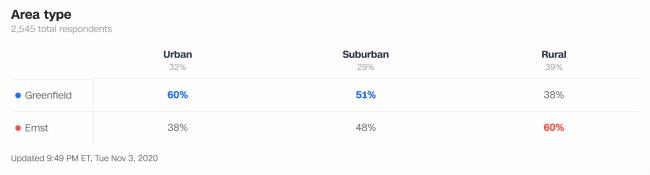
Condition of the nation's economy: 2,545 total respondents **Excellent** Not so good Good Poor 11% 40% 32% 17% Greenfield 3% 19% **74%** 96% 97% **79**% 25% 4% Ernst Updated 9:49 PM ET, Tue Nov 3, 2020

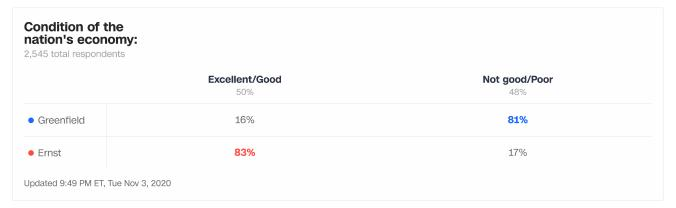
Party ID 2,545 total respondents	6		
	Democrat 27%	Republican 34%	Independent 38%
Greenfield	95%	7%	55%
• Ernst	5%	92%	43%
Jpdated 9:49 PM ET, Tue	Nov 3, 2020		

545 total respondents			
	Liberal 21%	Moderate 43%	Conservative 37%
Greenfield	94%	62%	9%
Ernst	5%	36%	90%

Race 2,545 total respondents	







Abortion sho 2,545 total respond				
	Legal in all cases	Legal in most cases	Illegal in most cases	Illegal in all cases
Greenfield	82%	67%	22%	12%
• Ernst	15%	32%	78%	88%



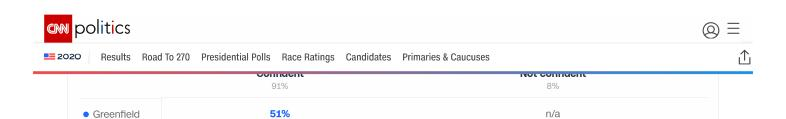
2,545 total respond	dents	
	Less than \$50,000 38%	\$50,000 or more 62%
Greenfield	57%	46%
• Ernst	42%	53%
Updated 9:49 PM ET,	Tue Nov 3, 2020	

45 total respondents		
	Less than \$100,000	\$100,000 or more
	73%	27%
Greenfield	51%	49%
Ernst	48%	49%





4 of 13 Iowa 2020 U.S. Senate Exit Polls 11/3/2020, 10:13 PM



Subgroups indicated with an n/a were interviewed for this exit poll, but the sample size may be too small for estimates within those groups to be projectable with confidence to their true values in the population.

n/a

48%

Updated 9:49 PM ET, Tue Nov 3, 2020

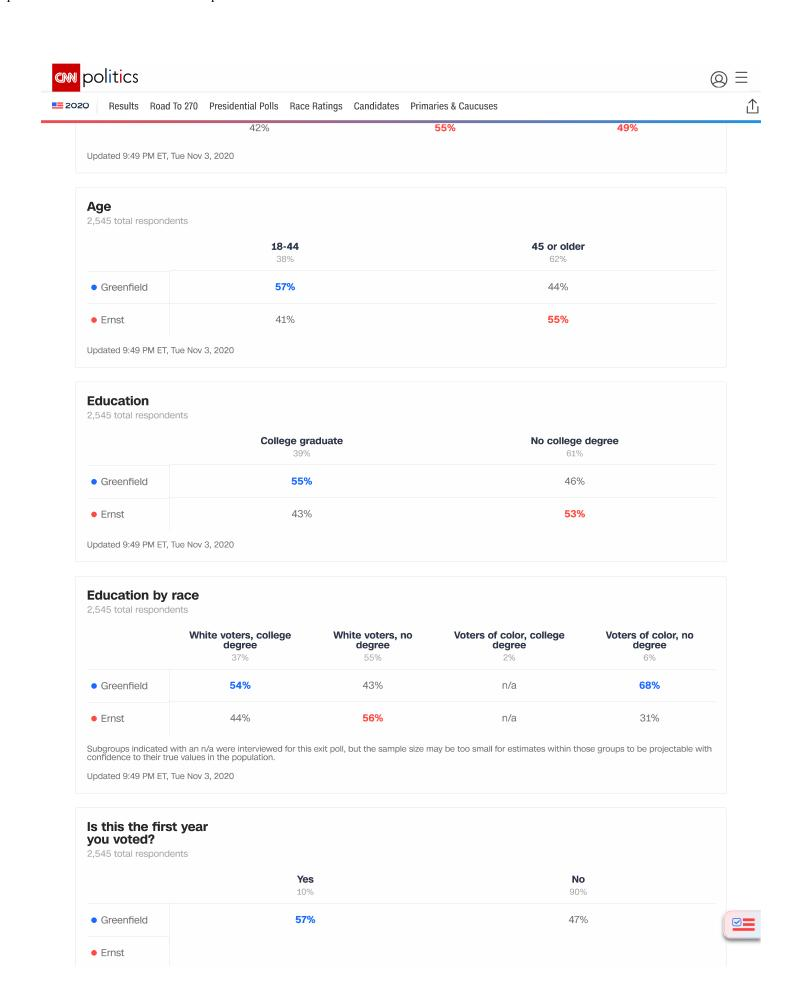
Ernst

Abortion should be: 2,545 total respondents ILLEGAL 50% 44% • Greenfield 73% 18% • Ernst 24% 81% Updated 9:49 PM ET, Tue Nov 3, 2020 49 PM ET, Tue Nov 3, 2020

	Men with children	Women with children	Men no children	Women no children
	1170	1470	3070	3170
Greenfield	32%	50%	44%	57%
Ernst	66%	49%	55%	42%

	White men	White women	Black men	Black women	Latino men	Latino women	All other races
	44%	48%	1%	1%	2%	2%	
Greenfield	41%	52 %	n/a	n/a	n/a	n/a	
Ernst	57%	46%	n/a	n/a	n/a	n/a	

Income 2,545 total respondents				
	Less than \$50,000	\$50,000 to \$99,999	\$100,000 or more	





View of Joe Biden: 2,545 total respondents Unfavorable 49% 49% • Greenfield 92% 10% • Ernst 8% 88% Updated 9:49 PM ET, Tue Nov 3, 2020 2020

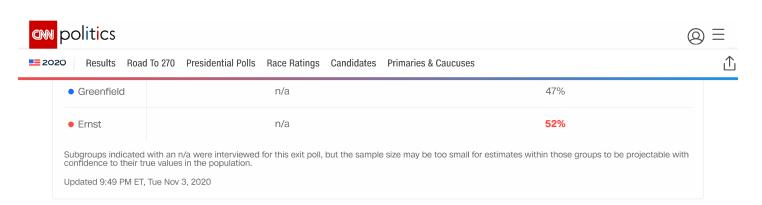
Prefer U.S. Senate controlled by: 2,545 total respondents		
	Democrats 44%	Republicans 51%
Greenfield	96%	6%
• Ernst	4%	92%
Updated 9:49 PM ET, Tue Nov	3, 2020	

Have any children under 18? 2,545 total respondents		
	YES 24%	NO 76%
Greenfield	42%	50%
• Ernst	56%	49%
Updated 9:49 PM ET, Tue Nov 3,	2020	

Race 2,545 total respondents		
	White voters 91%	Voters of color 9%
Greenfield	47%	69%
• Ernst	51%	31%
Jpdated 9:49 PM ET, Tue Nov 3	, 2020	

Gay, lesbian, bisexual or transgender?





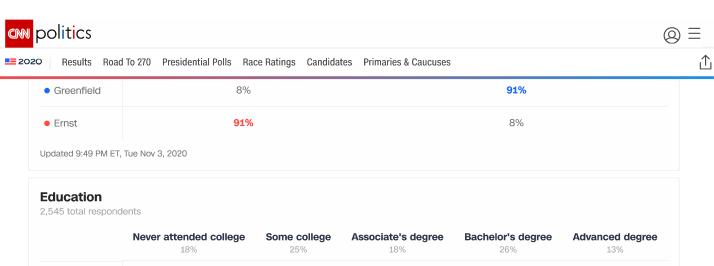
View of Donald Frump: ,545 total respondents		
	Favorable 45%	Unfavorable 53%
Greenfield	6%	90%
• Ernst	93%	9%
Updated 9:49 PM ET, Tue Nov 3	3, 2020	

Education by Among Whit ,545 total respon	e Voters	nder ters			
	White college graduate women	White women no degree	White college graduate men	White men no degree	Voters of color
	18%	30%	19%	25%	9%
Greenfield	56%	50%	51%	34%	69%
• Ernst	42%	49%	46%	65%	30%

	Strongly approve 35%	Somewhat approve 15%	Somewhat disapprove 7%	Strongly disapprove 43%
Greenfield	2%	21%	n/a	97%
Ernst	98%	75%	n/a	3%

Opinion of Trump as president



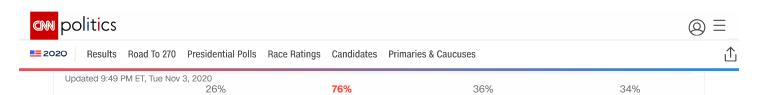


	Never attended college 18%	Some college 25%	Associate's degree	Bachelor's degree	Advanced degree
Greenfield	40%	51%	44%	54%	57%
Ernst	59%	48%	55%	45%	40%
pdated 9:49 PM E	T, Tue Nov 3, 2020				

	Less than \$30,000 15%	\$30,000-\$49,999 23%	\$50,000-\$99,999 35%	\$100,000-\$199,999 22%	\$200,000 or more 5%
Greenfield	62%	53%	44%	47%	
Ernst	37%	45%	55%	51%	

545 total respon	spondents				
	Racial inequality	Coronavirus 20%	The economy 34%	Crime and safety $$^{11\%}$$	Health care policy
Greenfield	93%	90%	13%	17%	83%
Ernst	7%	9%	85%	83%	16%

Which candid quality matter most?					
2,545 total responde	ents				
	Can unite the country	Is a strong leader	Cares about people like me	Has good judgment	



U.S. efforts to contain coronavirus are going: 2,545 total respondents Very well Somewhat well Somewhat badly Very badly 12% 33% 19% 34% Greenfield 13% 9% 65% 94% **87**% 91% 31% 5% Ernst Updated 9:49 PM ET, Tue Nov 3, 2020

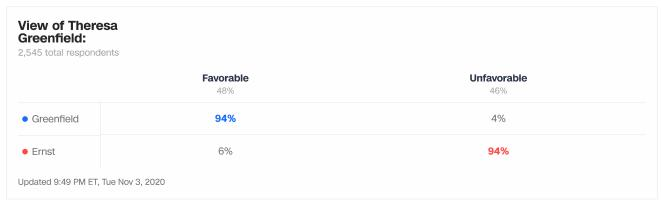


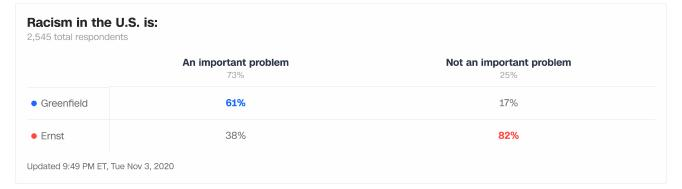
	The most important problem 9%	An important problem 64%	A minor problem 20%	Not a problem at all 5%
Greenfield	n/a	58%	18%	n/a
• Ernst	n/a	41%	80%	n/a

avorable opin 2,545 total responde				
	Biden and Trump	Only Biden	Only Trump	Neither of them
	3%	46%	42%	7%
 Greenfield 	n/a	95%	4%	n/a

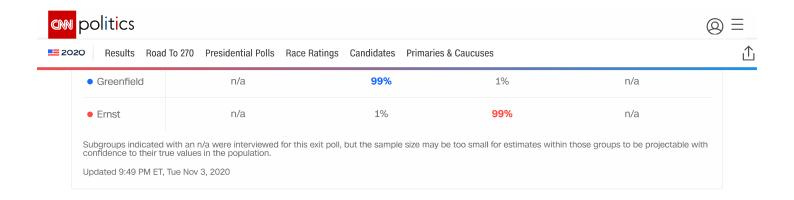






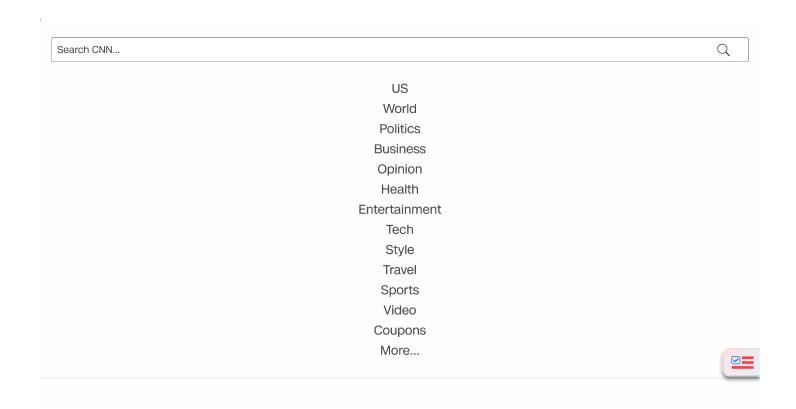


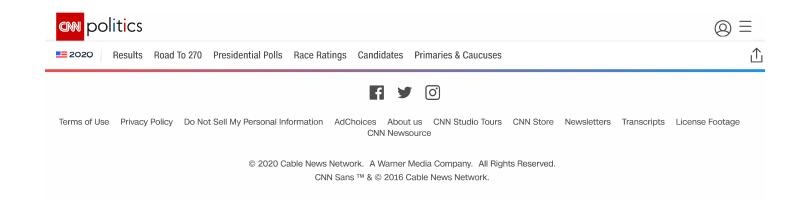




Notes

- · All times ET.
- Not all candidates are listed.
- CNN will broadcast a projected winner only after an extensive review of data from a number of sources.
- "Flipped seat" denotes a race where the 2020 projected winner is from a different party than the previous winner or incumbent.
- Both Maine and Nebraska allow electoral votes to be split. In Maine, two of four electoral votes go to the statewide winner and one electoral vote goes to the winner in each of the two congressional districts. In Nebraska, two of five electoral votes go to the winner of the statewide vote. One electoral vote goes to the winner in each of Nebraska's three congressional districts.







13 of 13 Iowa 2020 U.S. Senate Exit Polls 11/3/2020, 10:13 PM