


President Senate House Governor Ballot Measures Exit Polls Results by State ▼

LIVE Exit Polls

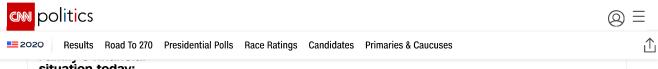
Exit polls are surveys of a random sample of voters taken as they leave their polling place on election day. Absentee and early voters are represented by either telephone polls or in-person exit polls at early voting locations. Pollsters use the results to assess the makeup and opinions of the electorate. Read how exit polls work during a pandemic.





	18-29	30-44	45-64	65 or older
	15%	19%	37%	29%
ers	57%	49%	54%	53%
ies	42%	48%	44%	45%

Age 2,639 total respon	ndents						
	18-24 9%	25-29 6%	30-39 13%	40-49 15%	50-64 28%	65 or older 29%	
Peters	58%	55%	52 %	56%	51%	53%	
James	41%	43%	46%	43%	47%	45%	



situation today: 2,639 total respondents Better than four years ago Worse than four years ago About the same 44% 40% 15% 19% 89% 71% Peters 80% 10% 28% James Updated 8:43 PM ET, Tue Nov 3, 2020

Condition of the nation's economy: 2,639 total respondents **Excellent** Good Not so good Poor 11% 34% 32% 21% Peters 10% 22% **79%** 88% **76**% 90% 20% 9% James

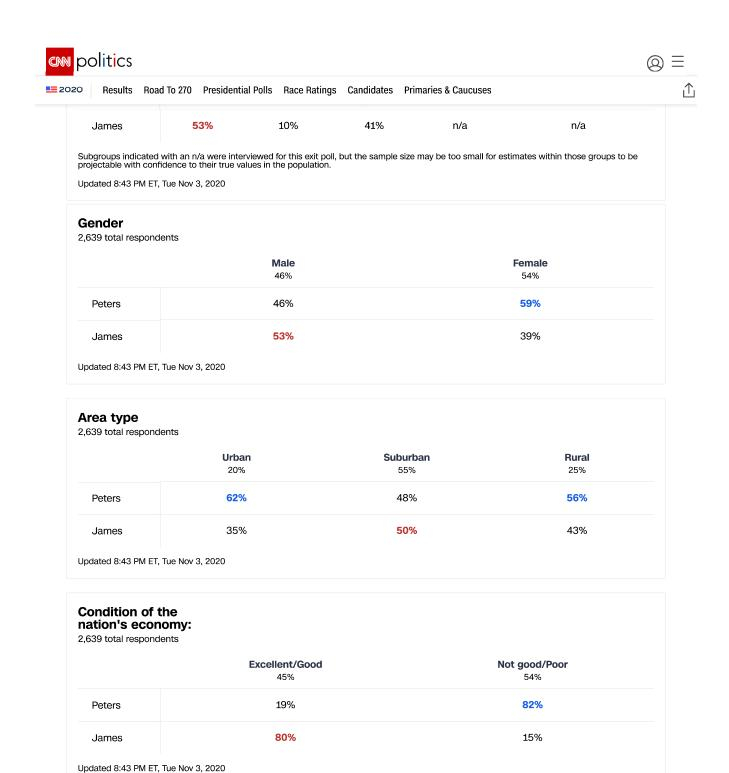
Party ID ,639 total responde	nts		
	Democrat 39%	Republican 35%	Independent 25%
Peters	96%	6%	55%
James	3%	92%	43%

deology 1,639 total responde	nts		
	Liberal 25%	Moderate 39%	Conservative 36%
Peters	89%	63%	12%
James	9%	36%	87%

Race	
2,639 total responde	nts

Updated 8:43 PM ET, Tue Nov 3, 2020





Income 2,639 total respondents			
	Less than \$50,000 39%	\$50,000 or more 61%	
Peters	58%	53%	
James	37%	46%	



Income 2,639 total respondents Less than \$100,000 \$100,000 or more 72% 28% Peters 58% 48% James 39% 51% Updated 8:43 PM ET, Tue Nov 3, 2020

Vhite born-again d evangelical Christian?	ır	
,639 total respondents		
	Yes	No
	26%	74%
Peters	28%	63%
James	71%	36%

39 total respo	ndents			
	Very confident 45%	Somewhat confident 42%	Not very confident 9%	Not at all confident 3%
Peters	66%	54%	26%	n/a
James	33%	46%	72%	n/a

How confident to votes will be counted accurat c,639 total respondents	ely?		
	Confident 86%	Not confident 12%	
Peters	60%	29%	
James	39%	66%	C



	Men with children 14%	Women with children 13%	Men no children 33%	Women no children 40%
Peters	39%	58%	51%	60%
James	60%	41%	48%	39%
Updated 8:43 PM E	T, Tue Nov 3, 2020			

	White men	White women	Black men	Black women	Latino men
	37%	41%	5%	7%	2%
eters	41%	50%	86%	91%	n/a
mes	59%	47%	12%	8%	n/a

	Less than \$50,000	\$50,000 to \$99,999	\$100,000 or more
	39%	33%	28%
eters	58%	57%	48%
lames	37%	42%	51%

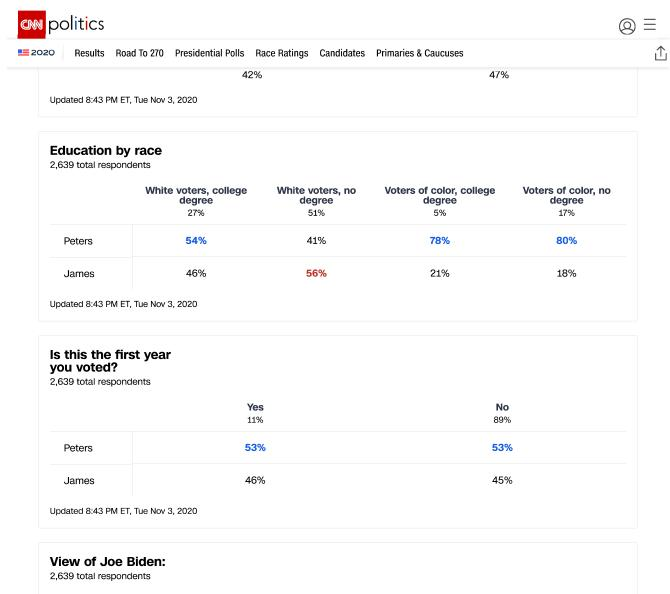
39 total respondents		
	18-44	45 or older
	33%	67%
Peters	53%	54%
James	45%	45%

Education

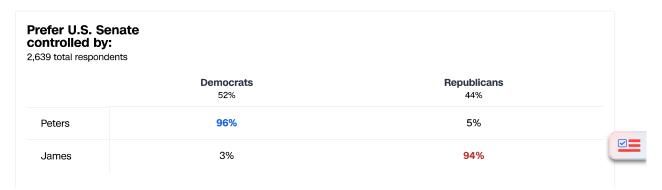
2,639 total respondents

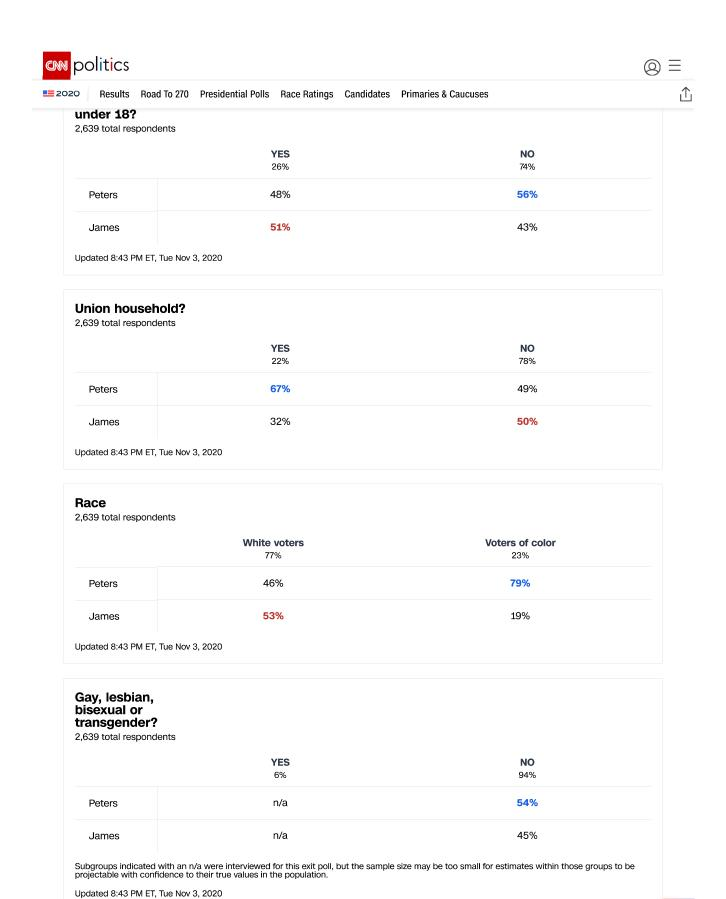
College graduate No college degree



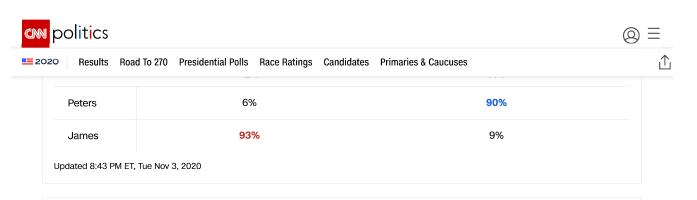


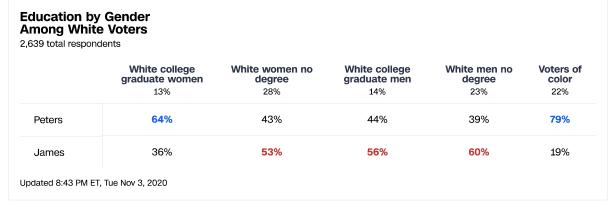






View of Donald





Opinion of Trump as president 2,639 total respondents Strongly approve Somewhat approve Somewhat disapprove Strongly disapprove 10% 51% Peters 3% 22% n/a 95% James 95% **75**% n/a 5% Subgroups indicated with an n/a were interviewed for this exit poll, but the sample size may be too small for estimates within those groups to be projectable with confidence to their true values in the population. Updated 8:43 PM ET, Tue Nov 3, 2020

 Opinion of Trump as president

 2,639 total respondents
 Disapprove 43%

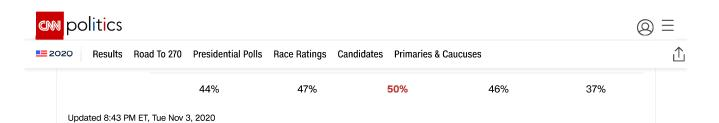
 Peters
 8%
 93%

 James
 90%
 7%

 Updated 8:43 PM ET, Tue Nov 3, 2020
 100
 100

Education
2,639 total respondents

Never attended Some Associate's Bachelor's Advanced



2016 presidential vote?

2,639 total respondents

	Clinton 43%	Trump 39%	Someone else 4%	Did not vote 12%
Peters	94%	8%	n/a	54%
James	5%	92%	n/a	41%

Subgroups indicated with an n/a were interviewed for this exit poll, but the sample size may be too small for estimates within those groups to be projectable with confidence to their true values in the population.

Updated 8:43 PM ET, Tue Nov 3, 2020

39 total respor	ndents				
	Less than \$30,000 16%	\$30,000-\$49,999 23%	\$50,000-\$99,999 33%	\$100,000-\$: 21%	
Peters	60%	57%	57%	53%	
James	38%	36%	42%	47%	

Updated 8:43 PM ET, Tue Nov 3, 2020

Most important issue to your vote?

2,639 total respondents

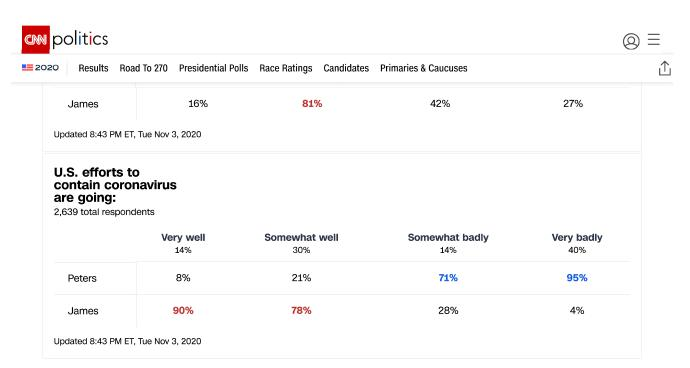
	Racial inequality	Coronavirus 19%	The economy 36%	Crime and safety 9%	Health care policy
Peters	93%	91%	15%	22%	85%
James	7%	8%	84%	77%	15%

Updated 8:43 PM ET, Tue Nov 3, 2020

Which candidate quality mattered most?

2,639 total respondents





/hich is more nportant to do ow?		
639 total respondent	S	
	Contain coronavirus	Rebuild the economy
	56%	39%
Peters	83%	12%
James	15%	87%

	The most important problem 10%	An important problem 67%	A minor problem 16%	Not a problem at al
Peters	82%	67%	10%	n/a
James	17%	32%	88%	n/a

Has the coronavirus
pandemic caused
you:
2 620 total respondents

2,639 total respondents

Severe financial hardship

Moderate financial hardship 35%

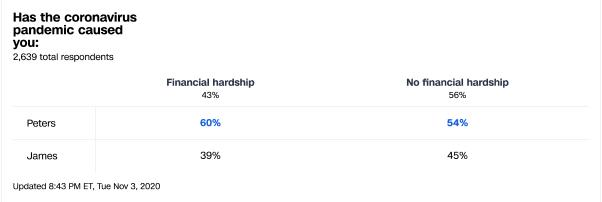
No financial hardship at all 56%





	Biden and Trump 2%	Only Biden 50%	Only Trump 40%	Neither of them 5%
eters	n/a	95%	4%	n/a
ames	n/a	5%	95%	n/a

Racism in the U.S. is: 2,639 total respondents				
	An important problem 77%	Not an important problem 22%		
Peters	69%	12%		
James	30%	85%		
Updated 8:43 PM ET, Tu	e Nov 3, 2020			







Notes

- · All times ET.
- · Not all candidates are listed.
- CNN will broadcast a projected winner only after an extensive review of data from a number of sources.
- "Flipped seat" denotes a race where the 2020 projected winner is from a different party than the previous winner or incumbent.
- Both Maine and Nebraska allow electoral votes to be split. In Maine, two of four electoral votes go to the statewide winner and one electoral vote goes to the winner in each of the two congressional districts. In Nebraska, two of five electoral votes go to the winner of the statewide vote. One electoral vote goes to the winner in each of Nebraska's three congressional districts.

D ' 1 O ' .	
Daid Content	RECOMMENDED BY
Paid Content —————	RECOMMENDED BY

4 Worst Blood Pressure Meds

Home - Blood Pressure Sol ...

LendingTree

Famous Prostate Doctor Tells All "It's The Best Prostate Solution No On...

1MD

Vermont Brings No Cost Solar To Barre

Saving Money Weekly

(ad_image_name=flagcoins)

CompareCards

30 Bridesmaids Who Stole The Show

Mentertained

These Are The Best And Worst Presidents Ever

CBS News

(https://www.lendingtree.com/info.

Paid Partner Content

(https://www.lendingtree.com (https://www.comparecards.com /?splitterid=content-mortgage&loan-/guide/pay-0-interest-2022type=refinance&esourceid=6348766&hp?esourceid=6422486& cproduct=refi&csource=cnn& utm_source=cnn& cchannel=content&mtaid=F1495& rcode=10005& grp=pay-0-2022-hp&pla=cnn.com& ctype=electioncenterleft& bdst=flat&acqs=prospecting& cmethod=refiform& utm_campaign=comparecards& ccampaign=lendingtree& tar=electioncentermid&pos=header&ccampaign=military_savings& ccreative=noheadline_colorfultrees&utm_content=noheadline& placement_name=electioncenterleft&dt=flagcoins&ad_group_name=pay- placement_name=electioncenterric ad_position=header& 0-2022-hp&ad_position=header& ad_headline=noheadline& campaign_name=comparecards& placement_name=electioncentermid&d_image_name=bwflagpatch) ad_image_name=colorfultrees) d_headline=noheadline&

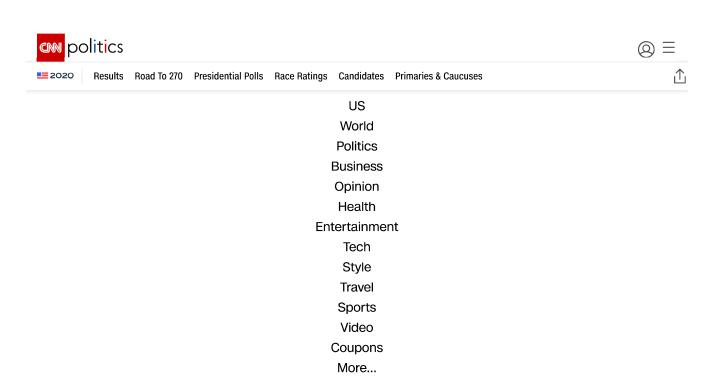
loan-little-used-option /?esourceid=6351006& cproduct=valoan&csource=cnn& utm_medium=native&mtaid=8631C& cchannel=content&mtaid=B9CA0& rcode=10005& ctype=electioncenterright& cmethod=vaoption& ccreative=noheadline_bwflagpatch ad_position=header&

Military Savings

ad_headline=noheadline&









FOLLOW CNN POLITICS







Terms of Use Privacy Policy Do Not Sell My Personal Information AdChoices About us CNN Studio Tours CNN Store Newsletters Transcripts License Footage CNN Newsource

© 2020 Cable News Network. A Warner Media Company. All Rights Reserved. CNN Sans $^{\rm TM}$ & © 2016 Cable News Network.

