

		e Ratings Candidates	Primaries & Caucuses		
Confidence to their true		n/a	n/a	40% 39%	
Family's financi situation today:	al				
646 total respondents					
	Better than four year 40%	rs ago	Worse than four years ago 17%	About the same	e
 Merkley 	30%		82%	74%	
 Perkins 	66%		15%	22%	
Updated 10:48 AM ET, Tu	ue Nov 3, 2020				
Condition of the nation's econor		Good 30%	Not so good 39%	Poor 24%	
 Merkley 	n/a	29%	75%	81%	
 Perkins 	n/a	69%	21%	14%	

Party I	D
---------	---

646 total respondents

	Democrat 36%	Republican 23%	Independent 41%
 Merkley 	97%	5%	58%
• Perkins	2%	94%	35%
Updated 10:48 AM E	T, Tue Nov 3, 2020		

Ideology 646 total respondents

	Liberal 34%	Moderate 38%	Conservative 28%	
 Merkley 	95%	66%	10%	
 Perkins 	4%	28%	88%	

20	Results	Road To 270	Presidential P	olls Race Ratings	Candidates Prin	naries & Caucuses			
	a ce 6 total resp	ondents							
0.1	0.000011000	Jondonto	White	Black	Latino	Asia	n	Something else	
			85%	1%	8%	2%		4%	
•	Merkley		58%	n/a	n/a	n/a	l	n/a	
•	Perkins		38%	n/a	n/a	n/a	l	n/a	
Sul	bgroups ind nfidence to	icated with an their true value	n/a were intervie as in the population	wed for this exit poll, I	out the sample size	may be too small for	estimates within	those groups to be projectable	with
		8 AM ET, Tue No							
	ender 6 total resp	ondents							
04	0 10101105	ondents		Male			Fe	male	
				49%				51%	
•	Merkley			54%			6	34%	
•	Perkins			42%			З	33%	
Up	dated 10:48	3 AM ET, Tue No	ov 3. 2020						
A	rea type	2							
	6 total resp								
			Urbar 32%	I	S	uburban 49%		Rural	
	Merkley		79%			53%		40%	
•	Perkins		20%			41%		60%	
Up	dated 10:48	B AM ET, Tue No	ov 3, 2020						
Co na	onditior ation's (n of the economy:							
64	6 total resp	oondents							
				Excellent/Good 37%				ood/Poor 62%	
•	Merkley			25%			:	77%	
•	Perkins			73%			:	19%	
qU	dated 10:48	BAM ET, Tue No	ov 3, 2020						
15.		,							

	ld To 270 Presid	ential Polls Race Rat	ings Candidate	es Primaries & Ca	ucuses		
Merkley	83%		47%		n/a		n/a
Perkins	16%		46%		n/a		n/a
Subgroups indicated confidence to their 1	true values in the p		poll, but the san	nple size may be too	e small for estimate:	s within those groups	to be projectable with
How confide votes will be counted acc	urately?						
		Confident 80%			No	t confident 19%	
Merkley		69%				n/a	
 Perkins 		27%				n/a	
Parents	ET, Tue Nov 3, 202						
Parents 646 total responde			Women with (children	Men no childro 35%	en Wome	ən no children 36%
	ents Men with	%		children		en Wome	
646 total responde	ents Men with 13	% ⁄a	15%	children	35%	en Wome	36%
 646 total responde Merkley Perkins 	ents Men with 13 n, cl with an n/a were true values in the p	% /a /a interviewed for this exit population.	15% n/a n/a		35% 54% 43%		36% 64% 33%
Merkley Perkins Subgroups indicated confidence to their	ents Men with 13 n, d with an n/a were true values in the p ET, Tue Nov 3, 202	% /a /a interviewed for this exit population.	15% n/a n/a		35% 54% 43%		36% 64% 33%
 646 total responde Merkley Perkins Subgroups indicated confidence to their to the second data and the second data and the second data and to the second data and the second data a	ents Men with 13 n, d with an n/a were true values in the p ET, Tue Nov 3, 202	% /a /a interviewed for this exit population.	15% n/a n/a		35% 54% 43%		36% 64% 33%
 646 total responde Merkley Perkins Subgroups indicated confidence to their to the second data and the second data and the second data and to the second data and the second data a	ents Men with 13 n, n, d with an n/a were true values in the p ET, Tue Nov 3, 202 ents White men	% /a /a interviewed for this exit population. 0 White women	15% n/a r poll, but the san	nple size may be too Black women	35% 54% 43% e small for estimate: Latino men	s within those groups	36% 64% 33% to be projectable with All other races
 646 total responde Merkley Perkins Subgroups indicated confidence to their to Updated 10:48 AM for the second sec	ents Men with 13 n, n, d with an n/a were true values in the p ET, Tue Nov 3, 202 ents White men 41%	% /a /a interviewed for this exit interviewed for this exit opulation. 0 White women 44%	15% n/a n/a t poll, but the san	nple size may be too Black women 0%	35% 54% 43% e small for estimates Latino men 4%	s within those groups Latino women 4%	36% 64% 33% to be projectable with All other races 6%

cm politics			$\otimes \equiv$
■ 2020 Results Road	ro 270 Presidential Polls Race Ratings Candid	ates Primaries & Caucuses	仚
Merkley	64%	56%	
• Perkins	30%	42%	
Updated 10:48 AM ET,	Tue Nov 3, 2020		

Education

646 total respondents

	College graduate	No college degree
 Merkley 	73%	53%
• Perkins	23%	43%
Updated 10:48 AM E	T, Tue Nov 3, 2020	

Education by race

646 total respondents

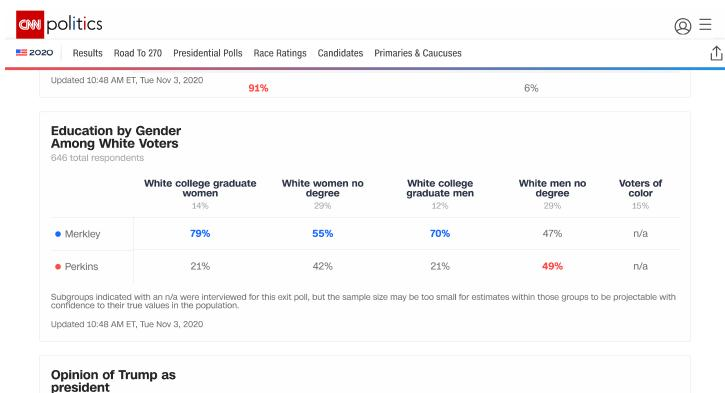
	White voters, college degree 26%	White voters, no degree 59%	Voters of color, college degree 4%	Voters of color, no degree 11%
 Merkley 	75%	51%	n/a	n/a
 Perkins 	21%	46%	n/a	n/a

Subgroups indicated with an n/a were interviewed for this exit poll, but the sample size may be too small for estimates within those groups to be projectable with confidence to their true values in the population.

Updated 10:48 AM ET, Tue Nov 3, 2020

you voted?		
	Yes 10%	No 90%
Merkley	n/a	58%
Perkins	n/a	39%
Subgroups indicated with an n/a confidence to their true values ir Updated 10:48 AM ET, Tue Nov 3	the population.	e may be too small for estimates within those groups to be projectable with
View of Joe Biden:		
	Favorable	Unfavorable

D Results Road To 270	Presidential Polls Race Ratings Candidates Primarie	s & Caucuses
	8%	82%
Updated 10:48 AM ET, Tue Nov	3, 2020	
Have any children under 18?		
646 total respondents		
	YES	NO
	28%	72%
 Merkley 	55%	59%
 Perkins 	40%	38%
Updated 10:48 AM ET, Tue Nov	3, 2020	
Race		
646 total respondents		
	White voters 85%	Voters of color
Merkley	58%	n/a
 Perkins 	38%	n/a
Subgroups indicated with an n. confidence to their true values	/a were interviewed for this exit poll, but the sample size may	be too small for estimates within those groups to be projectable with
Updated 10:48 AM ET, Tue Nov		
Gay, lesbian,		
bisexual or transgender?		
646 total respondents		
	YES 7%	NO 93%
Merkley	n/a	57%
Perkins	n/a	40%
Subgroups indicated with an n	/a were interviewed for this exit poll, but the sample size may	be too small for estimates within those groups to be projectable with
Updated 10:48 AM ET, Tue Nov		
	·	
View of Donald		
View of Donald Trump:		
	Favorable	Unfavorable



646 total respondents

Strongly approve	Somewh
0.00/	

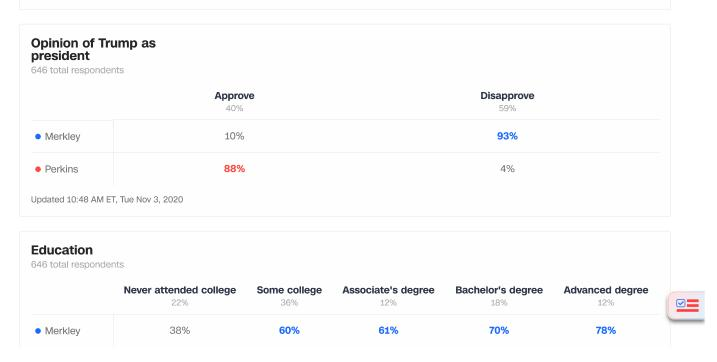
	28%	12%	7%	52%
 Merkley 	5%	n/a	n/a	98%
 Perkins 	92%	n/a	n/a	1%

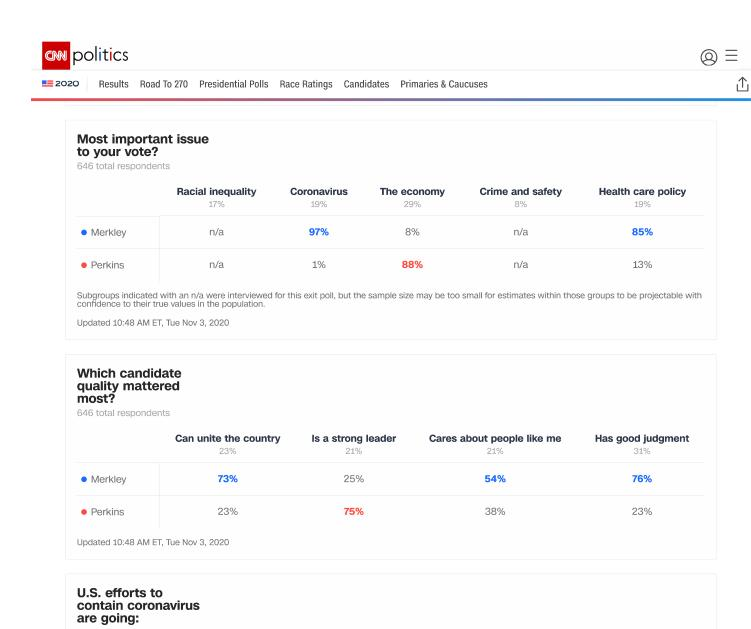
Somowhat disapprova

Strongly disopprove

Subgroups indicated with an n/a were interviewed for this exit poll, but the sample size may be too small for estimates within those groups to be projectable with confidence to their true values in the population.

Updated 10:48 AM ET, Tue Nov 3, 2020





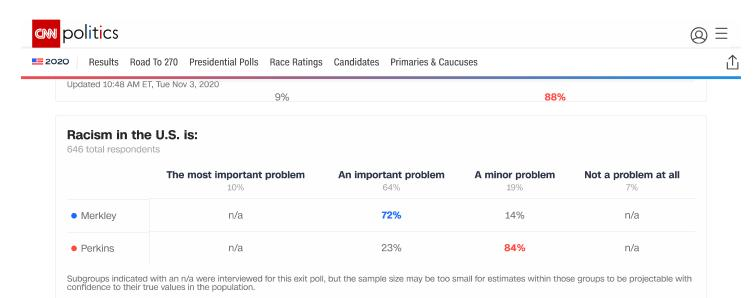
646 total respondents

	Very well	Somewhat well 26%	Somewhat badly 25%	Very badly 36%
Merkley	n/a	20%	77%	88%
 Perkins 	n/a	79%	19%	9%

Subgroups indicated with an n/a were interviewed for this exit poll, but the sample size may be too small for estimates within those groups to be projectable with confidence to their true values in the population.

Updated 10:48 AM ET, Tue Nov 3, 2020

Which is more important to do now? 646 total respondents			
• Maday	Contain coronavirus	Rebuild the economy 34%	



Updated 10:48 AM ET, Tue Nov 3, 2020

Favorable opinion of:

646 total respondents

	Biden and Trump	Only Biden 52%	Only Trump 33%	Neither of them 9%
Merkley	n/a	98%	5%	n/a
 Perkins 	n/a	2%	94%	n/a

Subgroups indicated with an n/a were interviewed for this exit poll, but the sample size may be too small for estimates within those groups to be projectable with confidence to their true values in the population.

Updated 10:48 AM ET, Tue Nov 3, 2020

View of Trump response to Portland protests:

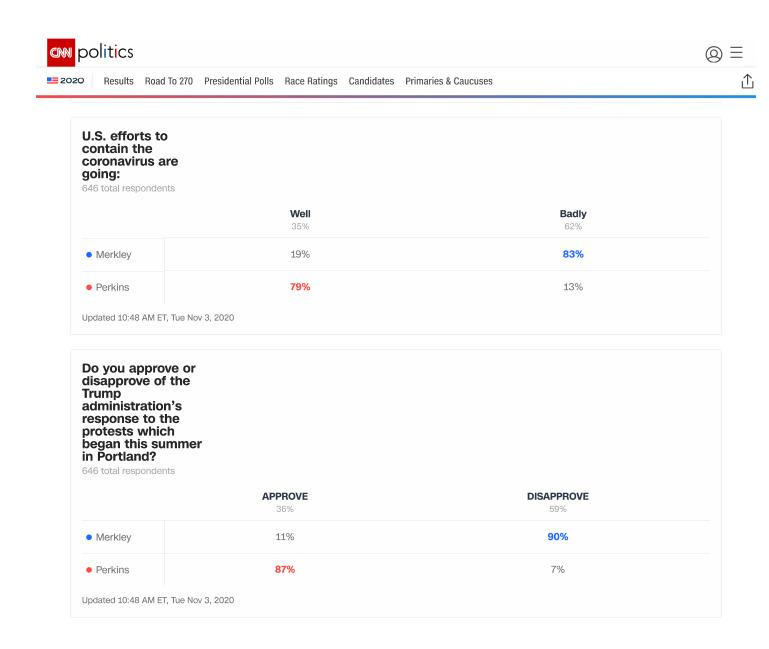
646 total respondents

	Strongly approve 27%	Somewhat approve	Somewhat disapprove	Strongly disapprove
 Merkley 	5%	n/a	n/a	93%
 Perkins 	93%	n/a	n/a	3%

Subgroups indicated with an n/a were interviewed for this exit poll, but the sample size may be too small for estimates within those groups to be projectable with confidence to their true values in the population.

Updated 10:48 AM ET, Tue Nov 3, 2020

Racism in the 646 total responde			
	An important problem 74%	Not an important problem	
 Merkley 	74%	17%	



Notes

- All times ET.
- Not all candidates are listed.
- CNN will broadcast a projected winner only after an extensive review of data from a number of sources.
- "Flipped seat" denotes a race where the 2020 projected winner is from a different party than the previous winner or incumbent.
- Both Maine and Nebraska allow electoral votes to be split. In Maine, two of four electoral votes go to the statewide winner and one electoral vote goes to the winner in each of the two congressional districts. In Nebraska, two of five electoral votes go to the winner of the statewide vote. One electoral vote goes to the winner in each of Nebraska's three congressional districts.



cm pc	olitics									$\otimes \equiv$
2020	Results	Road To 27	0 Presidential Polls	Race Ratings	Candidates	Primaries & Caucuses				Ĺ
					US	S				
					Wo	rld				
					Polit	tics				
					Busir	ness				
					Opin	nion				
					Hea	llth				
					Entertai	inment				
					Тес	ch				
					Sty	/le				
					Trav	vel				
					Spo	orts				
					Vide	eo				
					Coup	oons				
					Mor	e				
					<mark>cm</mark> pc	olitics				
				F	OLLOW CN	N POLITICS				
					fy	0				
Terms of Use	e Privacy	Policy Do	Not Sell My Personal In	formation AdC	hoices Abou CNN News		CNN Store	Newsletters	Transcripts	License Footage

© 2020 Cable News Network. A Warner Media Company. All Rights Reserved. CNN Sans ™ & © 2016 Cable News Network.

